

Pink or Not Pink Sort

Look at the pictures on the attached page. Find and color the six pictures that are usually pink. Cut out the pictures you colored and glue them on the thumbs up side. Glue the other pictures on the thumbs down side.


Pink 🔊	Not Pink






Picture Code

Pink Pictures: pig, gum, flamingo, lipstick, crayon, cotton candy



Not Pink Pictures: spider, chocolate, fish, rain drop, shark, pear



Milton & Prescott

These printables are shared for personal use, without cost, in the hope that they will positively impact the children who use them.

Please be respectful of work shared on Milton & Prescott by ...

- Directing colleagues and others interested in this resource to <u>miltonandprescott.com</u> to download their free copy.
 - Giving proper credit for the work to Milton & Prescott.
- Providing links to <u>miltonandprescott.com</u> when referencing resources we have available.
- Not selling Milton & Prescott work in any fashion, credited or otherwise.
 - Not posting Milton & Prescott work on another site.

Art work is provided by <u>Creative Clips</u>, <u>whimsyclips.com</u> and edu-clips.com.







Milton & Prescott, where we share what we have, to make a positive impact on young children.