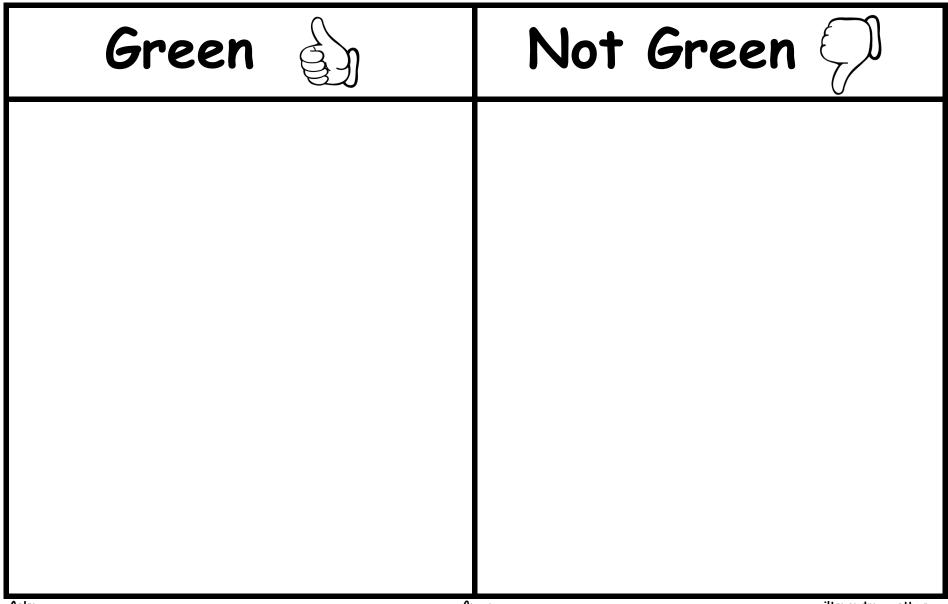

Look at the pictures on the attached page. Find and color the six pictures that are usually green. Cut out the pictures you colored and glue them on the thumbs up side. Glue the other pictures on the thumbs down side.



Green Not Green Sort




: ৵৾ 202 SWZ Э B

Green Not Green Sort

## Picture Code

Green Pictures: snake, crayon, tree, frog, dragon, tractor




Not Green Pictures: ink, basket ball, swan, tree, blueberries, ballet slippers









Milton & Prescott

These printables are shared for personal use, without cost, in the hope that they will positively impact the children who use them.

Please be respectful of work shared on Milton & Prescott by ...

- Directing colleagues and others interested in this resource to • miltonandprescott.com to download their free copy.
  - Giving proper credit for the work to Milton & Prescott. ٠
- Providing links to miltonandprescott.com when referencing resources we have available.
- Not selling Milton & Prescott work in any fashion, credited or otherwise.
  - Not posting Milton & Prescott work on another site.

Art work is provided by Creative Clips, whimsyclips.com and edu-clips.com.



Milton & Prescott, where we share what we have, to make a positive impact on young children.